Transition-Metal-Catalyzed Regioselective Arylation and Vinylation of Carboxylic Acids

Tetsuya Satoh and Masahiro Miura

Citation	Synthesis 2010(20): 3395-3409
Issue Date	2010-8-25
Туре	Journal Article
Textversion	author
Rights	This is an Accepted Manuscript of an article published by Thieme Publishing Group
	in Synthesis on 2010, available online at <u>https://doi.org/10.1055/s-0030-1258225</u> .
	This is not the published version. Please cite only the published version.
	この論文は出版社版でありません。引用は出版社版をご利用ください。
DOI	10.1055/s-0030-1258225

Self-Archiving by Author(s) Placed on: Osaka City University

Transition-Metal-Catalyzed Regioselective Arylation and Vinylation of Carboxylic Acids

Tetsuya Satoh* and Masahiro Miura*

Department of Applied Chemistry, Faculty of Engineering, Osaka University, Suita, Osaka 565-0871, Japan Fax +81(6)68797362; E-mail: satoh@chem.eng.osaka-u.ac.jp; miura@chem.eng.osaka-u.ac.jp *Received*

Abstract: Arene and heteroarene carboxylic acids undergo regioselective arylation and vinylation reactions at the *ortho-* (*cine-*) and *ipso*-positions of their carboxyl function under transition-metal catalysis accompanied by C–H and C–C bond cleavages, respectively. The recent progress of the directed reactions is summarized in this article.

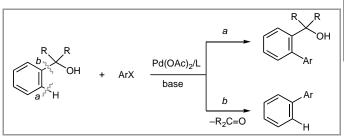
- 1 Introduction
- 2 *ortho- (cine-)* Arylation
- 3 *ortho-* (*cine-*) Vinylation
- 4 *ipso*-Arylation
- 5 *ipso*-Vinylation
- 6 Conclusions

Key words: carboxylic acids, arylation, olefination, C–H bond cleavage, decarboxylation

1 Introduction

The transition-metal-catalyzed C–C bond formation reactions via C–H¹ and C–C² bond cleavages have attracted much attention from the atom- and stepeconomical and chemoselective points of view. So far, a variety of catalytic processes involving different modes to activate the relatively inert bonds have been developed. Among the most promising activation strategies is to utilize the proximate effect by coordination of a functional group in a given substrate to the metal center of a catalyst, which enables regioselective functionalization.

As pioneering work in this area, Murai and co-workers reported the ruthenium-catalyzed *ortho*-alkylation of aromatic ketones with alkenes.³ Since the breakthrough, not only alkylation but also arylation and vinylation have been developed, which are recognized to be powerful tools to precisely construct π -conjugated molecules. As such examples, we reported the *ortho*- and *ipso*-arylation reactions of *tert*-benzyl alcohols under palladium catalysis (Scheme 1).⁴⁻⁸

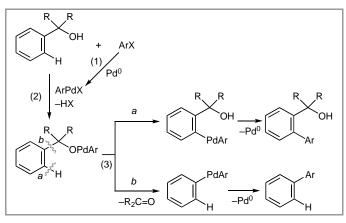


Scheme 1

These reactions proceed via (1) oxidative addition of aryl halide (ArX) to Pd^0 generated in situ to give an arylpal-

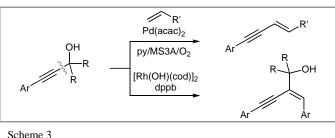
Template for SYNLETT and SYNTHESIS © Thieme Stuttgart · New York

ladium species (ArPdX) and (2) coordination of the alcoholic oxygen to the palladium center to form an arylpalladium alkoxide as a key intermediate (Scheme 2). Depending on the reaction conditions, the intermediate selectively undergoes cyclopalladation to produce an *ortho*-arylated product (step (3), path *a*) or β -carbon elimination to yield an *ipso*-arylated product with the release of a ketone (path *b*).

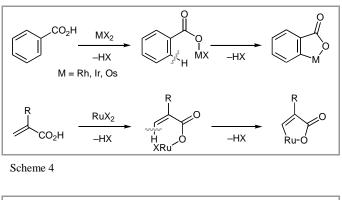


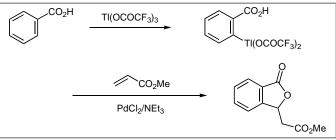
Scheme 2

The vinylation reactions of *tert*-propargyl alcohols by oxidative coupling with alkenes under palladium catalysis⁹ and by homocoupling under rhodium catalysis,^{10,11} which involve a similar β -carbon elimination process to that in Scheme 2, have also been developed as the synthetic methods of enyne derivatives (Scheme 3). Thus, the hydroxymethyl group effectively acts as leaving group as well as directing group.



On the other hand, a carboxyl group is also known to act as a good anchor to bring about the directed substitution. The stoichiometric reactions of transition-metal complexes with benzoic and acrylic acids involving the directed C–H bond cleavages were reported (Scheme 4).^{12,13} Larock and co-workers also disclosed the stoichiometric *ortho*-vinylation of benzoic acid via *ortho*-thallation, transmetalation, and alkene insertion (Scheme 5).¹⁴



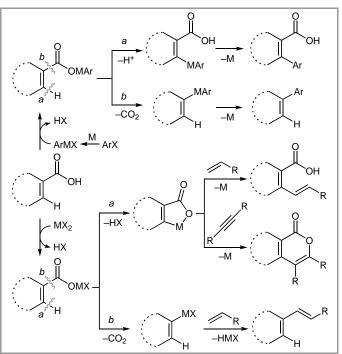


Scheme 5

In 1998, we succeeded in conducting this transformation catalytically by using a Pd/Cu catalyst system under air (Scheme 6).¹⁵ Then, as shown in Scheme 7, not only *ortho-* (*cine-*) functionalization (path *a*) but also *ipso-*arylation^{16,17} and vinylation reactions accompanied by decarboxylation (path *b*) have been developed. The reactions of carboxylic acids appear to be synthetically more important because of their wide availability as building blocks. In this review, recent examples of such regiose-lective arylation and vinylation reactions directed by the key substituent are presented.



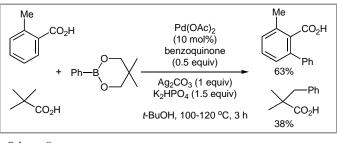
Scheme 6



Scheme 7

2 *ortho- (cine-)* Arylation

In 2007, Yu and co-workers reported that the regioselective phenylation of benzoic acids at the *ortho*-position takes place by treatment with a phenylboronate in the presence of Pd(OAc)₂, benzoquinone/Ag₂CO₃, and K₂HPO₄ as catalyst, oxidant, and base, respectively (Scheme 8).¹⁸ Under similar conditions, aliphatic acids such as pivalic acid also undergo phenylation at the β position, albeit with low efficiency.

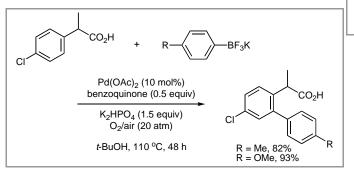


Scheme 8

It has been suggested that this type of C–H substitution reactions with the aid of a directing group using organometallic reagents proceeds through Pd^{II}/Pd^0 catalysis.^{1d} Thus, as shown in Scheme 9, the reaction begins with the formation of a palladacycle intermediate via coordination of the directing group (Y) to $Pd^{II}X_2$ species and cyclopalladation. Transmetalation between the intermediate and organometallic reagent RM and the subsequent reductive elimination results in the formation of an *ortho*- (*cine*-) substituted product and Pd^0 species. The latter is reoxidized to regenerate the active Pd^{II} species. Pd⁰ Pd⁰ Pd⁰ C-R, MX R-M

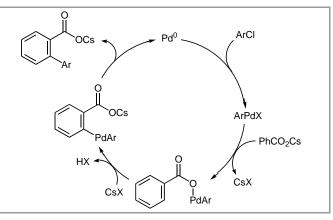
Scheme 9

Later, the *ortho*-arylation reactions of benzoic acids as well as phenylacetic acids with potassium aryltrifluoroborates have been disclosed (Scheme 10).¹⁹ These reactions proceed smoothly even under conditions using O_2 or air (20 atm) in place of the silver salt as oxidant.



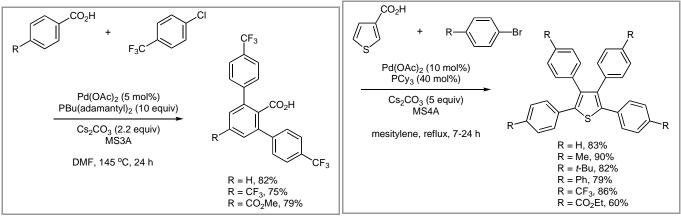
Scheme 10

Daugulis and co-workers reported that the *ortho*arylation of benzoic acids can also be conducted with aryl chlorides, which are less expensive and more widely available than the arylboron reagents (Scheme 11).²⁰ bulky PBu(adamantyl)₂ ligand, gives an arylpalladium intermediate, followed by anionic ligand exchange with cesium benzoate to form an arylpalladium benzoate. Then, cyclopalladation and reductive elimination take place to release an *ortho*-arylated benzoate and regenerate Pd⁰ species. The high magnitude of KIE ($k_H/k_D = 4.4$), observed in the reactions using *ortho*-deuterated benzoic acids, indicates that the rate-determining step may be the cyclopalladation step.





As described in the introduction section, the carboxyl function acts not only as directing group but also as leaving group (Scheme 7). Therefore, it is conceivable that certain multiple arylations at the adjacent positions of the function can be realized under suitable conditions with palladium catalysis. Indeed, we succeeded in performing the perarylation of heteroarene carboxylic acids efficiently. The reaction of 3-thiophenecarboxylic acid with aryl bromides in the presence of a Pd(OAc)₂/PCy₃ catalyst system, Cs₂CO₃, and MS4A in refluxing mesitylene 1.2.3.4proceeds effectively produce to tetraarylthiophenes in fair to good yields (Scheme 13).²¹



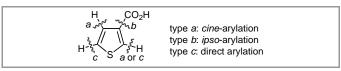
Scheme 11

The proposed reaction mechanism is illustrated in Scheme 12, which is similar to that for the *ortho*-arylation of *tert*-benzyl alcohols via Pd^{0}/Pd^{II} catalysis (Scheme 2, path *a*). Thus, oxidative addition of ArCl toward Pd⁰ species, activated by an electron-donating,

Scheme 13

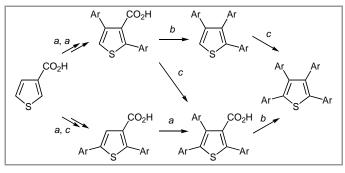
At the electron-rich 2- and 5-positions on thiophene rings, the palladium-catalyzed direct arylation is known to take place.²² In the tetraarylation of 3-thiophenecarboxylic acid, this type of arylation (type c) seems to be involved as well as carboxyl-directed *cine*-

arylation (type a) and *ipso*-arylation (type b) (Scheme 14).



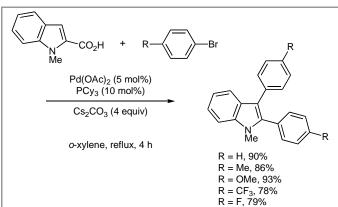
Scheme 14

Plausible pathways for the formation of tetraarylthiophenes are depicted in Scheme 15. The *cine*-arylation (type *a*) at the 4-position appears to occur prior to the decarboxylative *ipso*-arylation (type *b*) at the 3-position. The direct arylation (type *c*) at the 2- and 5-positions may take place in any sequences.



Scheme 15

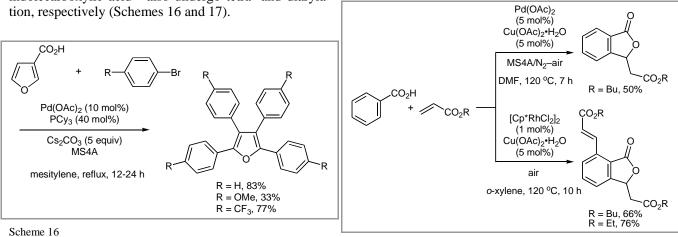
Similarly, 3-furancarboxylic acid²¹ and 1-methyl-2indolecarboxylic acid²³ also undergo tetra- and diarylation, respectively (Schemes 16 and 17).



Scheme 17

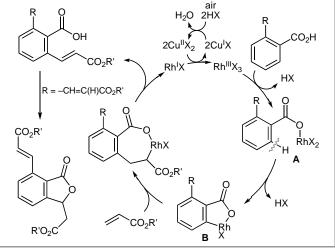
3 *ortho- (cine-)* Vinylation

As shown in Scheme 6, we reported an early example for the ortho-vinylation of benzoic acid, in which the substrate oxidatively couples with butyl acrylate in a 1:1 manner under palladium catalysis to afford the corresponding phthalide derivative.¹⁵ In contrast, by using a rhodium catalyst in place of Pd, the 1:2 coupling of these substrates involving disubstitution at both the orthopositions takes place selectively.²⁴⁻²⁶ Thus, treatment of benzoic acid with butyl or ethyl acrylate in the presence of [Cp*RhCl₂]₂ mo%, Cp* η⁵-(1 = pentamethylcyclopentadienyl) and Cu(OAc)₂•H₂O (5 mol%) under air affords 7-vinylphthalides (Scheme 18).



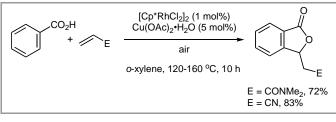
Scheme 18

A plausible mechanism for the rhodium-catalyzed divinylation of benzoic acid is illustrated in Scheme 19. Coordination of the carboxylate oxygen to Cp*Rh^{III}X₂ species gives an Rh^{III} benzoate **A**. Subsequent cyclorhodation to form a rhodacycle intermediate **B**,¹² alkene insertion, and β -hydride elimination occur to produce an *ortho*-monovinylated benzoic acid. The second vinylation takes place via similar steps to lead to a 2,6divinylated benzoic acid, which may undergo nucleophilic cyclization to form the final product.



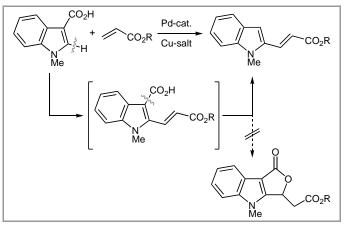


In contrast to the acrylates, *N*,*N*-dimethylacrylamide and acrylonitrile react with benzoic acid in a 1:1 manner under similar conditions (Scheme 20). In the cases with these alkenes, the cyclization exclusively occurs after the first vinylation (see Scheme 19), as does in the palladium-catalyzed reaction.¹⁵



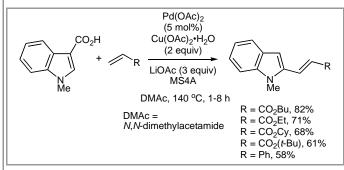
Scheme 20.

1-Methylindole-3-carboxylic acid undergoes similar *cine*-vinylation directed by its carboxyl function on treatment with acrylates in the presence of a palladium catalyst and a copper salt oxidant.²⁷ On the heterocyclic system, interestingly, the subsequent decarboxylation²⁸⁻³⁴ takes place readily prior to the nucleophilic cyclization (Scheme 21).



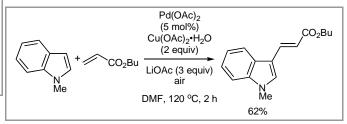
Scheme 21

This reaction proceeds smoothly by using stoichiometric or excess amounts of $Cu(OAc)_2 \cdot H_2O$ and LiOAc (Scheme 22). Without the latter additive, the product yields decrease to less than half.



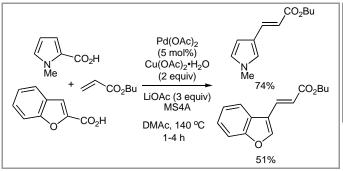
Scheme 22

It should be noted that the palladium-catalyzed direct vinylation (Fujiwara-Moritani reaction) of the parent indoles such as 1-methylindole usually occurs at the electron-rich C3-position due to the electrophilic nature of the reaction.³⁵ Actually, under similar conditions with the $Pd(OAc)_2/Cu(OAc)_2 \cdot H_2O/LiCl$ system, 1-methylindole reacts with butyl acrylate to give C3-vinylated product selectively (Scheme 23).



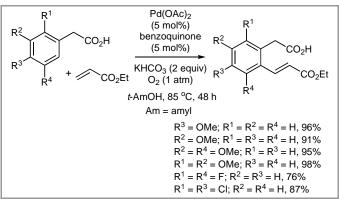
Scheme 23

Gaunt and co-workers reported the solvent-controlled regioselective vinylation of indoles by Fujiwara-Moritani reaction.³⁶ Thus, C3-vinylated products are produced almost exclusively in DMF/DMSO, whereas C2-vinylation takes place predominantly in diox-ane/AcOH. However, the scope for the C2-vinylation is still limited and a relatively high palladium loading is required. The reaction of the carboxylic acid enables vinylation at a complimentary position to that of Fujiwa-ra-Moritani reaction. Using this procedure, C3-vinylation on pyrrole³⁷ and benzofuran rings can also be achieved (Scheme 24), which are known to be more difficult in Fujiwara-Moritani reaction without the aid of the removable directing group.



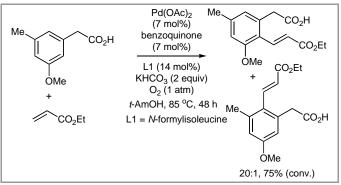
Scheme 24

In 2010, Yu and co-workers reported that phenylacetic acids undergo ortho-vinylation in the presence of Pd(OAc)₂ (5 mol%), benzoquinone (5 mol%), and KHCO₃ (2 equiv) under oxygen (1 atm) in *tert*-amyl alcohol to afford the corresponding (2 vinylphenyl)acetic acids (Scheme 25).³⁸



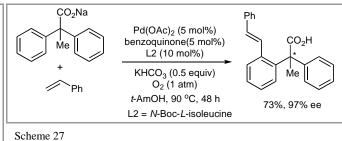


In some cases, the regioselectivity of the vinylation on unsymmetrically substituted phenylacetic acids is enhanced by the addition of a suitable amino acid ligand, such as N-formylisoleuicine (Scheme 26).

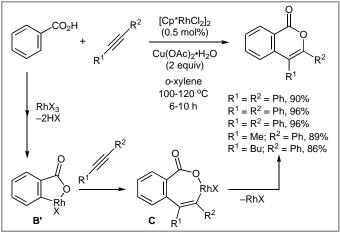


Scheme 26

By using a chiral amino acid ligand, the enantioselective vinylation of diphenylacetic acids can be achieved (Scheme 27).³⁹ N-Boc protected L-isoleuicine is the ligand of choice in this reaction.

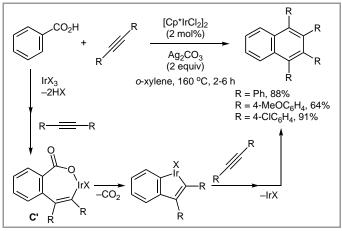


Benzoic acids are found to couple not only with alkenes but also with alkynes oxidatively via the cleavage of ortho C-H bond under rhodium catalysis.24-26 Thus, the reaction of benzoic acid with diphenylacetylene (1.2 equiv) proceeds efficiently in the presence of $[Cp*RhCl_2]_2$ (1 mol%) and $Cu(OAc)_2 H_2O$ (2 equiv) under N₂ in *o*-xylene to produce a 1:1 oxidative coupling product, 3,4-diphenylisocoumarin (Scheme 28). Dialkylacetylenes such as 4-octyne and 8-hexadecyne also undergo the coupling with benzoic acid effectively to afford the corresponding 3,4-dialkylisocoumarins in good yields. The reactions of unsymmetrical alkylphenylacetylenes give 4-alkyl-3-phenylisocoumarins predominantly. In these reactions, a rhodacycle intermediate B', generated in a similar manner to that in the reaction with alkenes (**B** in Scheme 19), may undergo alkyne insertion to form a seven-membered intermediate C and successive reductive elimination to form an isocoumarin.



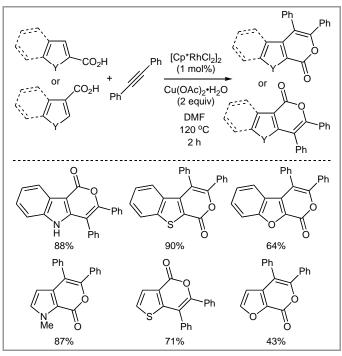
Scheme 28

From the same substrates, benzoic acids and alkynes, 1,2,3,4-tetrasubstituted naphthalenes can be exclusively produced as 1:2 coupling products by using [Cp*IrCl₂]₂ and Ag₂CO₃ as catalyst and oxidant, respectively (Scheme 29). In these cases, a seven-membered iridacycle intermediate C', generated in a similar manner to that in the rhodium-catalyzed reaction (C in Scheme 28), may undergo decarboxylation rather than reductive elimination. Subsequently, the second alkyne insertion and reductive elimination take place to produce a tetrasubstituted naphthalene.



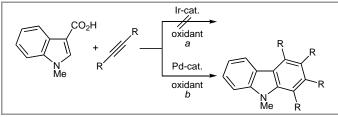
Scheme 29

Besides benzoic acids, heteroarene carboxylic acids also undergo the 1:1 coupling with diphenylacetylene in DMF under rhodium catalysis.⁴⁰ As shown in Scheme 30, bi- and tricyclic fused heteroaromatic systems can be constructed effectively through the process.



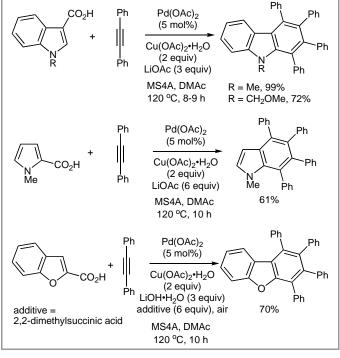
Scheme 30

In contrast to benzoic acids (Scheme 29), heteroarene carboxylic acids such as 1-methylindole-3-carboxylic acid hardly undergo the decarboxylative 1:2 coupling with the iridium catalyst (Scheme 31, path *a*). To our delight, the 1:2 coupling was found to proceed efficiently by the use of a palladium catalyst in place of Ir to produce the corresponding 1,2,3,4-tetrasubstituted carbazole derivatives selectively (path *b*).^{41,42}



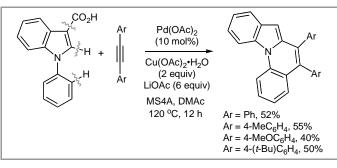
Scheme 31

In the presence of $Pd(OAc)_2$ (5 mol%), $Cu(OAc)_2 \cdot H_2O$ (2 equiv), LiOAc (3 or 6 equiv), and molecular sieves (MS4A), indole, pyrrole, and benzofurancarboxylic acids react with diphenylacetylene to afford carbazole, indole, and dibenzofuran derivatives, respectively (Scheme 32). In the reaction of benzofurancarboxylic acid, a better product yield can be obtained by using LiOH \cdot H₂O (3 equiv) and 2,2-dimethylsuccinic acid (6 equiv) in place of LiOAc.



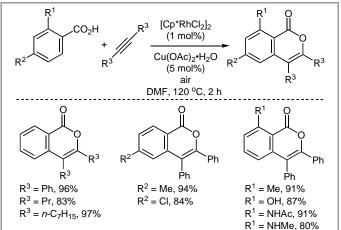
Scheme 32

1-Phenylindole-3-carboxylic acid undergoes a unique 1:1 coupling with diarylacetylene under similar conditions via double C–H bond cleavage and decarboxylation to produce 5,6-diarylindolo[1,2-*a*]quinolines predominantly (Scheme 33).



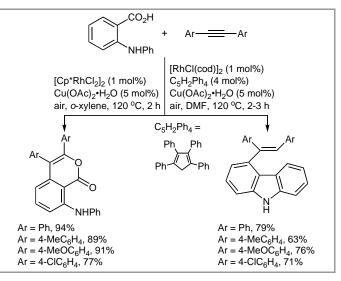


Interestingly, the rhodium-catalyzed 1:1 coupling of benzoic acids with alkynes takes place efficiently even with a catalytic amount (5 mol%) of Cu(OAc)₂•H₂O under air. Thus, the aerobic oxidative coupling using a catalyst system of [Cp*RhCl₂]₂/Cu(OAc)₂•H₂O proceeds in DMF to afford isocoumarins in good to excellent yields (Scheme 34). In particular, anthranilic- and salicylic acid derivatives smoothly undergo the reaction to produce 8-amino- and 8-hydroxyisoquinolines, which are known to exhibit interesting biological and photochemical properties.⁴³⁻⁴⁷



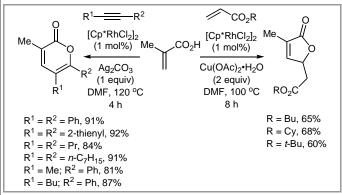
Scheme 34

N-Phenylanthranilic acid also reacts with diarylacetylenes under the aerobic conditions in *o*-xylene to form the corresponding 8-(*N*-phenylamino)isocoumarins in good yields (Scheme 35).⁴⁰ However, the use of a different rhodium catalyst system, [RhCl(cod)]₂/C₅H₂Ph₄, in place of [Cp*RhCl₂]₂ dramatically changes the reaction pathway (cod = 1,5-cyclooctadiene, C₅H₂Ph₄ = 1,2,3,4tetraphenyl-1,3-cyclopentadiene). Thus, the reaction with this catalyst in DMF proceeds through double C–H bond cleavage and decarboxylation to afford 4-(1,2diarylethenyl)-9*H*-carbazoles.





Under rhodium catalysis, acrylic acids such as methacrylic acid also oxidatively couple with alkenes and alkynes through vinylic C–H bond cleavage (Scheme 36).⁴⁸ These reactions using stoichiometric amounts of Ag₂CO₃ or Cu(OAc)₂•H₂O as oxidant give α -pyrone and butenolide derivatives.



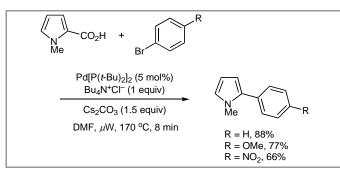
Scheme 36

4 *ipso*-Arylation

The transition-metal-catalyzed cross-coupling of aryl halides with arylmetal reagents such as arylboronic acids has been recognized to be one of the most powerful methods for constructing biaryl structures,⁴⁹ which are found in a wide range of important compounds including natural products and organic functional materials. How-ever, the organometallic reagents are usually prepared from air- and moisture-sensitive precursors to be expensive. Recently, during our study of the palladium-catalyzed decarbamoylation/arylation of thiophencarboxamides with aryl bromides,⁵⁰ we observed that 3-phenylbenzothiophene-2-carboxylic acid underwent the regioselective phenylation under similar conditions with bromobenzene accompanied by decarboxylation to form 2,3-diphenylbenzothiophene.^{50,51} As a further earlier

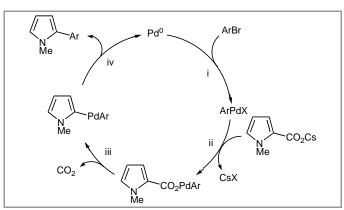
example, Steglich and co-workers reported the stoichiometric intramolecular version of the decarboxylative arylation on only one substrate.⁵² In contrast to arylmetal reagents, arene and heteroarene carboxylic acids are an attractive aryl source because of their wide availability and stability. Later, the decarboxylative coupling of various carboxylic acids with aryl halides has been developed.

In 2006, Forgione, Bilodeau, and co-workers reported that a remarkably wider range of heteroarene carboxylic acids undergo the decarboxylative *ipso*-arylation.^{53,54} As shown in Scheme 37, treatment of 1-methylpyrrole-2-carboxylic acid with aryl bromides in the presence of $Pd[P(t-Bu)_3]_2$ (5 mol%), $Bu_4N^+Cl^-\bullet H_2O$ (1 equiv), and Cs_2CO_3 (1.5 equiv) in DMF under microwave heating at 170 °C for 8 min produces 2-aryl-1-methylpyrroles.



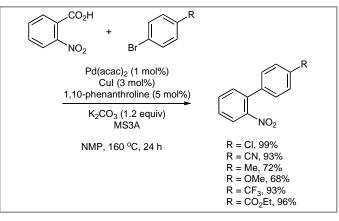
Scheme 37

The *ipso*-arylation, which is included in the perarylation described above (Schemes 14 and 15, type *b*), seems to proceed via i) oxidative addition of ArBr toward Pd^0 species generated in situ, ii) coordination of carboxyl oxygen, iii) decarboxylation, and iv) reductive elimination (Scheme 38).



Scheme 38

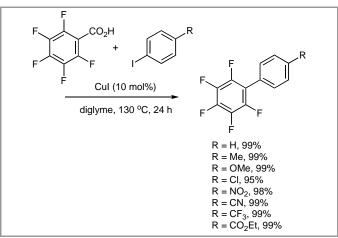
In the same year, Gooßen and co-workers disclosed that 2-substituted benzoic acids also undergo the decarboxylative coupling with aryl bromides in the presence of Pd(acac)₂ (1 mol%), CuI (3 mol%), 1,10-phenanthroline (5 mol%), K₂CO₃ (1.2 equiv), and MS3A in NMP at 160 °C to form the corresponding biaryls (Scheme 39).^{55,56} Without the nitro group or other coordinating substituents at the *ortho*-position of benzoic acids, the reaction becomes sluggish.



Scheme 39

Becht, Wagner, and co-workers showed that the coupling of even electron-rich benzoic acids with aryl iodides can be conducted efficiently by using a $PdCl_2/AsPh_3$ catalyst system in the presence of Ag_2CO_3 as base.^{57,58}

Liu and co-workers reported that potassium perfluorobenzoates undergo the decarboxylative coupling wih aryl iodides and bromides even under copper catalysis in the absence of Pd.⁵⁹ Thus, pentafluorobiphenyl can be produced in excellent yields under simple conditions using CuI (10 mol%) in diglyme at 130 °C (Scheme 40).

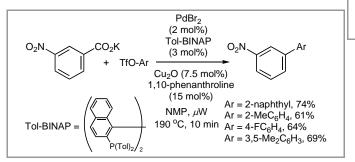


Scheme 40

Gooßen and co-workers also demonstrated that aryl chlorides can be employed as the coupling partner with electron-deficient, 2-substituted benzoic acids in the presence of a Pd-based catalyst system, PdI₂/CuI/(*o*-biphenyl)P(*t*-Bu)₂/1,10-phenanthroline.⁶⁰ Recently, a copper-free catalyst system, Pd(acac)₂/P(*o*-tolyl)₃ was shown to be effective in the decarboxylative coupling of pyrrole-2-carboxylic acid derivatives with arene dibromides as a conjugated oligomer synthesis.⁶¹

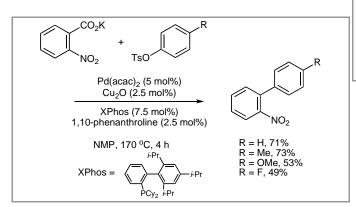
The decarboxylative arylation of *ortho*-unsubstituted benzoic acids can be achieved by using aryl triflates in

place of aryl halides.^{62,63} For example, potassium 3nitrobenzoate reacts with various aryl triflates (2 equiv) smoothly in the presence of PdBr₂ (3 mol%), Cu₂O (7.5 mol%), Tol-BINAP (4.5 mol%, Tol-BINAP = 2,2'bis(di-*p*-tolylphosphino)-1,1'-binaphthyl), and 1,10phenanthroline (10 mol%) in NMP at 170 °C to form the corresponding biaryls (Scheme 41). The reaction temperature can be reduced to 130 °C, when a Pd/Ag catalyst is employed.⁶⁴





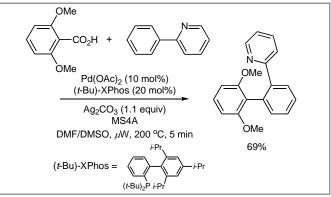
Less expensive aryl tosylates also undergo the decarboxylative coupling with potassium benzoates (Scheme 42).⁶⁵ In these cases, XPhos (XPhos = 2dicyclohexylphosphino-2',4',6'-triisopropylbiphenyl) is the ligand of choice.





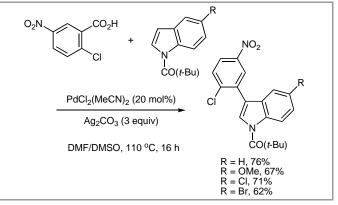
From atom- and step-economical points of view, arenes and heteroarenes without prefunctionalization are more attractive coupling partners in the decarboxylative coupling, compared with aryl halides and sulfonates. So far, few examples with restricted substrates have appeared in recent papers. Crabtree and co-workers reported that 2,6dimethoxybenzoic acid couples with 2-phenylpyridine under the conditions using Pd(OAc)₂ (10 mol%), (*t*-Bu)-XPhos (20 mol%, (*t*-Bu)-XPhos = 2-di-*tert*-

butylphosphino-2',4',6'-triisopropylbiphenyl), Ag₂CO₃ (1.1 equiv), and MS4A in DMF/DMSO with microwave heating at 200 °C for 5 min accompanied by decarboxylation and regioselective C–H bond cleavage to afford a 2-(biphenylyl)pyridine derivative (Scheme 43).⁶⁶ Related decarboxylative arylation using aroyl peroxides on 2phenylpyridines is applicable to a wider synthesis.⁶⁷



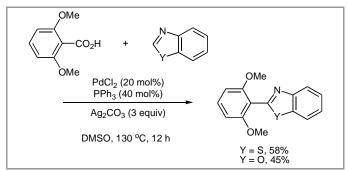
Scheme 43

Larrosa and co-workers disclosed the decarboxylative coupling of benzoic acids bearing *ortho* electron-withdrawing groups with indoles on their C3-carbon (Scheme 44).⁶⁸



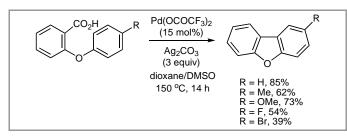
Scheme 44

Azoles also undergo the decarboxylative arylation at their 2-position on treatment with *ortho*-substituted benzoic acids in the presence of PdCl₂ (20 mol%), PPh₃ (40 mol%), and Ag₂CO₃ (3 equiv) in DMSO at 130 °C for 12 h (Scheme 45).⁶⁹



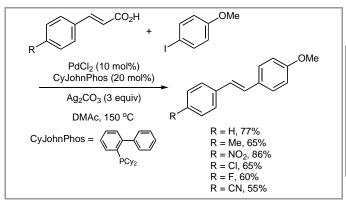
Scheme 45

The intramolecular version for preparing dibenzofuran derivatives from 2-phenoxybenzoic acids was reported by Glorius and co-workers (Scheme 46).⁷⁰



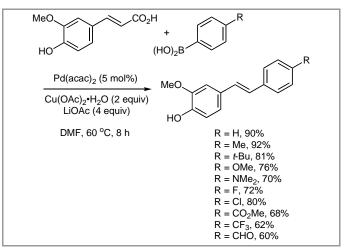
Scheme 46

Besides arene and heteroarene carboxylic acids, electron-deficient and -neutral cinnamic acids decarboxylatively couple with aryl iodides in the presence of PdCl₂ (10 mol%), CyJohnPhos (20 mol%, CyJohnPhos = 2-dicyclohexylphosphinobiphenyl), and Ag₂CO₃ (3 equiv) in DMAc (DMAc = N,N-dimethylacetamide) at 150 °C to afford stilbenes (Scheme 47), as reported by Wu and co-workers.⁷¹



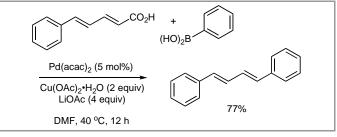
Scheme 47

Electron-rich cinnamic acids including ferulic acid (4hydroxy-3-methoxycinnamic acid) also undergo the decarboxylative arylation upon treatment with arylboronic acids in the presence of Pd(acac)₂ (5 mol%), Cu(OAc)₂•H₂O (2 equiv) and LiOAc (4 equiv) in DMF to produce the corresponding hydroxylated stilbene derivatives (Scheme 48),⁷² which are of considerable interest due to their interesting biological⁷³⁻⁷⁵ and photophysical properties.⁷⁶⁻⁷⁸ Particularly, the decarboxylative reaction of ferulic acid readily takes place even under mild conditions at 60 °C. It should also be noted that the starting materials, hydroxylated cinnamic acids, are widely present in plants and are readily available from biomass as building blocks for high-volume manufacturing.⁷⁹⁻⁸¹



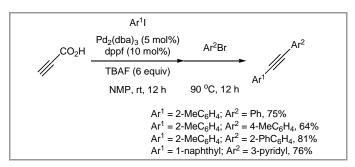
Scheme 48

Similar decarboxylative arylation of 5-phenyl-1,3pentadienoic acid proceeds efficiently at 40 °C (Scheme 49).



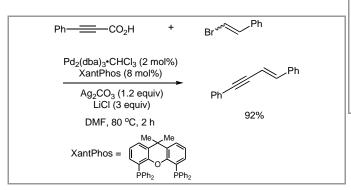
Scheme 49

The one-pot synthesis of unsymmetrical diarylacetylenes from propiolic acid and two kinds of aryl halides via a combination of Sonogashira and decarboxylative couplings has been conducted by Lee and co-workers (Scheme 50).^{82,83} An excess amount of TBAF (6 equiv) is employed as base, together with the catalyst system of Pd₂(dba)₃ (5 mol%, dba = dibenzylideneacetone) and dppf (10 mol%, dppf = 1,1'bis(diphenylphosphino)ferrocene).



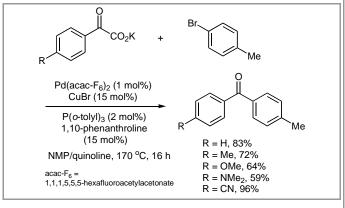
Scheme 50

The decarboxylative coupling of various α,β -ynic acids with aryl and vinyl halides and triflates also proceeds smoothly. For example, 3-phenylpropiolic acid couples with β -bromostyrene in the presence of Pd₂(dba)₃•CHCl₃ (2 mol%), XantPhos (8 mol%, XantPhos = 4,5bis(diphenylphosphino)-9,9-dimethylxanthene), Ag_2O (1.2 equiv), and LiCl (3 equiv) in DMF at 80 °C to afford (*E*)-1,4-diphenyl-1-buten-3-yne in 92% yield (Scheme 51).⁸⁴



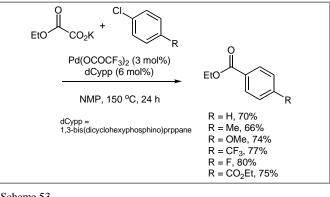
Scheme 51

Gooßen and co-workers showed that α -oxocarboxylic acids undergo the decarboxylative arylation upon treatment with aryl bromides, Pd(acac-F₆)₂ (1 mol%, acac = 1,1,5,5,5-hexafluoroacetylacetonate), CuBr (15 mol%), P(*o*-tolyl)₃ (2 mol%), and 1,10-phenanthroline (15 mol%) in NMP/quinoline at 170 °C for 16 h to form the corresponding aryl ketones (Scheme 52).⁸⁵



Scheme 52

Aromatic esters can also be synthesized by the decarboxylative arylation of potassium oxalate monoesters with aryl bromides and chlorides, as reported by Fu, Liu, and co-workers (Scheme 53).⁸⁶ The catalyst system of Pd(OCOCF₃)₂ (3 mol%) and dCypp (6 mol%, dCypp = 1,3-bis(dicyclohexylphosphino)propane) is effective for the reaction.

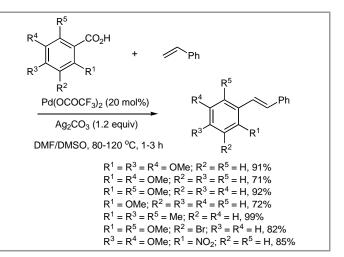


Scheme 53

5

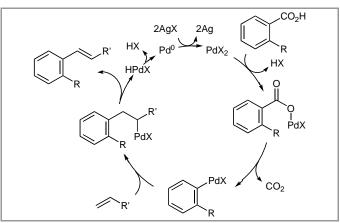
ipso-Vinylation

In 2002, Myers and co-workers disclosed the first effective example of catalytic decarboxylative Mizoroki-Heck-type coupling.⁸⁷⁻⁸⁹ For example, treatment of *ortho*-substituted benzoic acids with styrene in the presence of Pd(OCOCF₃)₂ (20 mol%) and Ag₂CO₃ (3 equiv) in DMF/DMSO at 80-120 °C produces the corresponding stilbenes selectively (Scheme 54).



Scheme 54

A plausible mechanism for the palladium-catalyzed *ipso*vinylation of an *ortho*-substituted benzoic acid is illustrated in Scheme 55. The reaction seems to proceed via coordination of the carboxylate oxygen to an electrondeficient PdX₂ species, decarboxylation, alkene insertion, and β -hydride elimination.

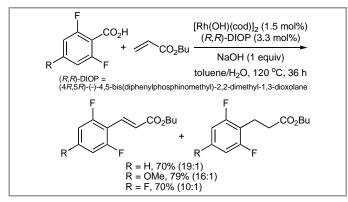


Scheme 55

With benzoic acids having no *ortho*-substitutent, not *ipso*- but *ortho*-vinylation takes place. The theoretical study by Fu, Liu, and co-workers indicates that electron-donating substituents at the *ortho*-positions promote the rate-determining decarboxylation step effectively.⁹⁰

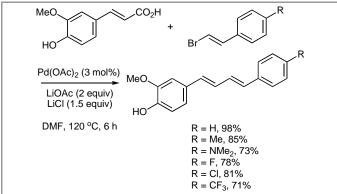
Recently, Su and co-workers reported that a less expensive oxidant, benzoquinone, can also be employed in place of the silver salt for the decarboxylative vinylation.⁹¹

The decarboxylative vinylation of *o*-fluorinated benzoic acids can be conducted by using a Rh^I-catalyst, as reported by Zhao and co-workers (Scheme 56).^{92,93} In this reaction, small amounts of conjugate addition products are also formed.



Scheme 56

Electron-rich cinnamic acids such as ferulic acid undergo the decarboxylative vinylation upon treatment with bromostyrenes in the presence of Pd(OAc)₂ (3 mol%), LiOAc (2 equiv), and LiCl (1.5 equiv) in DMF at 120 °C for 6 h to produce the corresponding 1,4-diaryl-1,3butadiene derivatives (Scheme 57).⁹⁴ 5-Phenyl-2,4pentadienoic acid also couples with the bromides efficiently to afford 1,6-diaryl-1,3,5-hexatrienes. Such α, ω diarylated butadiene and hexatriene derivatives are highly important for their application to liquid crystals, illuminants, and nonlinear optical materials.⁹⁵



Scheme 57

6 Conclusions

The transition-metal-catalyzed arylation and vinylation at the *ortho-* (*cine-*) and the *ipso-*positions of carboxylic acids, in which the carboxylic function acts as directing group and leaving group, respectively, have been significantly developed in recent years. Since a wide range of the substrates are readily available, these reactions can be useful tools in organic synthesis. Further effort will be made continuously to improve catalytic efficiency under milder conditions and to develop new types of coupling.

References

- (1)(a) Colby, D. A.; Bergman, R. G.; Ellman, J. A. Chem. Rev. 2010, 110, 624. (b) Sun, C.-L.; Li, B.-J.; Shi, Z.-J. Chem. Commun. 2010, 46, 677. (c) Ackermann, L.; Vicente, R.; Kapdi, A. R. Angew. Chem., Int. Ed. 2009, 48, 9792. (d) Chen, X.; Engle, K. M.; Wang, D.-H.; Yu, J.-Q. Angew. Chem., Int. Ed. 2009, 48, 5094. (e) Kakiuchi, F.; Kochi, T. Synthesis 2008, 3013. (f) Ferreira, E. M.; Zhang, H.; Stoltz, B. M. Tetrahedron 2008, 64, 5987. (g) Park, Y. J.; Park, J.-W.; Jun, C.-H. Acc. Chem. Res. 2008, 41, 222. (h) Herrerias, C. I.; Yao, X.; Li, Z.; Li, C.-J. Chem. Rev. 2007, 107, 2546. (i) Alberico, D.; Scott, M. E.; Lautens, M. Chem. Rev. 2007, 107, 174. (j) Godula, K.; Sames, D. Science 2006, 312, 67. (k) Satoh, T.; Miura, M. J. Synth. Org. Chem. 2006, 64, 1199. (l) Conley, B. L.; Tenn, W. J., III; Young, K. J. H.; Ganesh, S. K.; Meier, S. K.; Ziatdinov, V. R.; Mironov, O.; Oxgaard, J; Gonzales, J.; Goddard, W. A., III; Periana, R. A. J. Mol. Catal. A 2006, 251, 8. (m) Kakiuchi, F.; Chatani, N. Adv. Synth. Catal. 2003, 345, 1077. (n) Ritleng, V.; Sirlin, C.; Pfeffer, M. Chem. Rev. 2002, 102, 1731. (o) Kakiuchi, F.; Murai, S. Acc. Chem. Res. 2002, 35, 826. (p) Dyker, G. Angew. Chem., Int. Ed. 1999, 38, 1698. (q) Shilov, A. E.; Shul'pin, G. B. Chem. Rev. 1997, 97, 2879.
- (2) (a) Yorimitsu, H.; Oshima, K. Bull. Chem. Soc. Jpn. 2009, 82, 778. (b) Park, Y. J.; Park, J.-W.; Jun, C.-H. Acc. Chem. Res. 2008, 41, 222. (c) Catellani, M.; Motti, E.; Della Ca', N. Acc. Chem. Res. 2008, 41, 1512. (d) Nakao, Y.; Hiyama, T. Pure Appl. Chem. 2008, 80, 1097. (e) Tobisu, M.; Chatani, N. Chem. Soc. Rev. 2008, 37, 300. (f) Satoh, T.; Miura, M. Top Organomet. Chem. 2007, 24, 61. (g) Murakami, M.; Makino, M.; Ashida, S.; Matsuda, T. Bull. Chem. Soc. Jpn. 2006, 79, 1315. (h) Kondo, T.; Mitsudo, T. Chem. Lett. 2005, 34, 1462. (i) Satoh, T.; Miura, M. Top. Organomet. Chem. 2005, 14, 1. (j) Jun, C.-H. Chem. Soc. Rev. 2004, 33, 610. (k) Nishimura, T.; Uemura, S. Synlett 2004, 201. (l) van der Boom, M. E.; Milstein, D. Chem. Rev. 2003, 103, 1759. (m) Catellani, M. Synlett 2003, 298. (n)

Perthuisot, C.; Edelbach, B. L.; Zubris, D. L.; Simhai, N.; Iverson, C. N.; Muller, C.; Satoh, T.; Jones, W. D. J. Mol. Catal. A: Chem. 2002, 189, 157. (o) Mitsudo, T.; Kondo, T. Synlett 2001, 309. (p) Rybtchinski, B.; Milstein, D. Angew. Chem., Int. Ed. 1999, 38, 870. (q) Murakami, M.; Ito, Y. Top. Organomet. Chem. 1999, 3, 97. (r) Crabtree, R. H. Chem. Rev. 1985, 85, 245.

- (3) Murai, S.; Kakiuchi, F.; Sekine, S.; Tanaka, Y.; Kamatani, A.; Sonoda, M.; Chatani, N. *Nature* **1993**, *366*, 529.
- (4) Terao, Y.; Wakui, H.; Satoh, T.; Miura, M.; Nomura, M. J. *Am. Chem. Soc.* **2001**, *123*, 10407.
- (5) Terao, Y.; Wakui, H.; Nomoto, N.; Satoh, T.; Miura, M.; Nomura, M. J. Org. Chem. 2003, 68, 5236.
- (6) Yokooji, A.; Satoh, T.; Miura, M.; Nomura, M. *Tetrahedron* 2004, 60, 6757.
- (7) Nakano, M.; Satoh, T.; Miura, M. J. Org. Chem. 2006, 71, 8309.
- (8) Machara, A.; Satoh, T.; Miura, M. *Tetrahedron* 2008, 64, 5982.
- (9) Nishimura, T.; Araki, H.; Maeda, Y.; Uemura, S. Org. Lett. 2003, 5, 2997.
- (10) Funayama, A.; Satoh, T.; Miura, M. J. Am. Chem. Soc. 2005, 127, 15354.
- (11) Satoh, T.; Tsurugi, H.; Miura, M. Chem. Rec. 2008, 8, 326.
- (12) Kisenyi, J. M.; Sunley, G. J.; Cabeza, J. A.; Smith, A. J.; Adams, H.; Salt, N. J.; Maitlis, P. M. J. Chem. Soc., Dalton Trans. 1987, 2459.
- (13) Kanaya, S.; Komine, N.; Hirano, M.; Komiya, S. Chem. Lett. 2001, 1284.
- (14) Larock, R. C.; Varaprath, S.; Lau, H. H.; Fellows, C. A. J. Am. Chem. Soc. 1984, 106, 5274.
- (15) Miura, M.; Tsuda, T.; Satoh, T.; Pivsa-Art, S.; Nomura, M. J. Org. Chem. 1998, 63, 5211.
- (16) Goossen, L. J.; Rodriguez, N.; Goossen, K. Angew. Chem., Int. Ed. 2008, 47, 3100.
- (17) Baudoin, O. Angew. Chem., Int. Ed. 2007, 46, 1373.
- (18) Giri, R.; Maugel, N.; Li, J.-J.; Wang, D.-H.; Breazzano, S.
 P.; Saunders, L. B.; Yu, J.-Q. J. Am. Chem. Soc. 2007, 129, 3510.
- (19) Wang, D.-H.; Mei, T.-S. Yu, J.-Q. J. Am. Chem. Soc. 2008, 130, 17676.
- (20) Chiong, H. A.; Pham, Q.-N.; Daugulis, O. J. Am. Chem. Soc. 2007, 129, 9879.
- (21) Nakano, M.; Tsurugi, H.; Satoh, T.; Miura, M. Org. Lett. 2008, 10, 1851.
- (22) (a) Roger, J.; Gottumukkala, A. L.; Doucet, H. Chem-CatChem 2010, 2, 20. (b) McGlacken, G. P.; Bateman, L. M. Chem. Soc. Rev. 2009, 38, 2447. (c) Bellina, F.; Rossi, R. Tetrahedron 2009, 65, 10269. (d) Liégault, B.; Lapointe, D.; Caron, L.; Vlassova, A.; Fagnou, K. J. Org. Chem. 2009, 74, 1826. (b) Mori, A.; Sugie, A. Bull. Chem. Soc. Jpn. 2008, 81, 548. (c) Seregin, I. V.; Gevorgyan, V. Chem. Soc. Rev. 2007, 36, 1173. (d) Satoh, T.; Miura, M. Chem. Lett. 2007, 36, 200.
- (23) Miyasaka, M.; Fukushima, A.; Satoh, T.; Hirano, K.; Miura, M. Chem. Eur. J. 2009, 15, 3674.
- (24) Ueura, K.; Satoh, T.; Miura, M. Org. Lett. 2007, 9, 1407.
- (25) Ueura, K.; Satoh, T.; Miura, M. J. Org. Chem. 2007, 72, 5362.
- (26) Satoh, T.; Ueura, K.; Miura, M. Pure Appl. Chem. 2008, 80, 1127.
- (27) Maehara, A.; Tsurugi, H.; Satoh, T.; Miura, M. Org. Lett. 2008, 10, 1159.
- (28) Lu, P.; Sanchez, C.; Cornella, J.; Larrosa, I. Org. Lett. 2009, 11, 5710.
- (29) Cornella, J.; Sanchez, C.; Banawa, D.; Larrosa, I. Chem. Commun. 2009, 7176.
- (30) Gooßen, L. J.; Linder, C.; Rodríguez, N.; Lange, P. P.; Fromm, A. Chem. Commun. 2009, 7173.

- (31) Gooßen, L. J.; Thiel, W. R.; Rodríguez, N.; Linder, C.; Melzer, B. Adv. Synth. Catal. 2007, 349, 2241.
- (32) Dickstein, J. S.; Mulrooney, C. A.; O'Brien, E. M.; Morgan,
 B. J.; Kozlowski, M. C. *Org. Lett.* 2007, *9*, 2441.
- (33) Goossen, L. J.; Rodríguez, N.; Melzer, B.; Linder, C.; Deng,
 G.; Levy, L. M. J. Am. Chem. Soc. 2007, 129, 4824.
- (34) Gooßen, L. J.; Deng, G; Levy, L. M. Science 2006, 313, 662.
- (35) (a) Jia, C.; Kitamura, T.; Fujiwara, Y. Acc. Chem. Res. 2001, <u>34, 633. (ba)</u> Beccalli, E. M.; Broggini, G.; Martinelli, M.; Sottocornola, S. Chem. Rev. 2007, 107, 5318. (cb) Tsuji, J. Palladium Reagents and Catalysts, 2nd ed.; John Wiley & Sons: Chichester, UK, 2004.
- (36) Grimster, N. P.; Gauntlett, C.; Godfrey, C. R. A.; Gaunt, M. J. Angew. Chem. Int. Ed. 2005, 44, 3125.
- (37) Beck, E. M.; Grimster, N. P.; Hatley, R.; Gaunt, M. J. J. Am. Chem. Soc. 2006, 128, 2528.
- (38) Wang, D.-H.; Engle, K. M.; Shi, B.-F.; Yu, J.-Q. *Science* **2010**, *327*, 315.
- (39) Shi, B.-F.; Zhang, Y.-H.; Lam, J.-K.; Wang, D.-H.; Yu, J.-Q. J. Am. Chem. Soc. 2010, 132, 460.
- (40) Shimizu, M.; Hirano, K.; Satoh, T.; Miura, M. J. Org. Chem. 2009, 74, 3478.
- (41) Yamashita, M.; Hirano, K.; Satoh, T.; Miura, M. Org. Lett. **2009**, *11*, 2337.
- (42) Yamashita, M.; Horiguchi, H.; Hirano, K.; Satoh, T.; Miura, M. J. Org. Chem. 2009, 74, 7481.
- (43) Rossi, R.; Carpita, A.; Bellina, F.; Stabile, P.; Mannina, L. *Tetrahedron* 2003, 59, 2067.
- (44) Nozawa, K.; Yamada, M.; Tsuda, Y.; Kawai, K.-I.; Nakajima, S. Chem. Pharm. Bull. 1981, 29, 2689.
- (45) Nakajima, S.; Kawai, K.-I.; Yamada, S.; Sawai, Y. Agr. Biol. Chem. 1976, 40, 811.
- (46) Okazaki, M.; Yagi, N.; Wakizaka, Y. Yuki Gosei Kagaku Kyokaishi 1968, 26, 155.
- (47) Nitta, K.; Yamamoto, Y.; Inoue, T.; Hyodo, T. *Chem. Pharm. Bull.* **1966**, *14*, 363.
- (48) Mochida, S.; Hirano, K.; Satoh, T.; Miura, M. J. Org. Chem. 2009, 74, 6295.
- (49) de Meijere, A.; Diederich, F.; Eds. *Metal-catalyzed Cross-Coupling Reactions*: Wiley-VCH, Weinheim, 2004.
- (50) Okazawa, T.; Satoh, T.; Miura, M.; Nomura, M. J. Am. Chem. Soc. 2002, 124, 5286.
- (51) Miyasaka, M.; Hirano, K.; Satoh, T.; Miura, M. Adv. Synth. Catal. 2009, 351, 2683.
- (52) Peschko, C.; Winklhofer, C.; Steglich, W. Chem. Eur. J. 2000, 6, 1147.
- (53) Forgione, P.; Brochu, M.-C.; St-Onge, M.; Thesen, K. H.; Bailey, M. D.; Bilodeau, F. J. Am. Chem. Soc. 2006, 128, 11350.
- (54) Bilodeau, F.; Brochu, M.-C.; Guimond, N.; Thesen, K. H.; Forgione, P.; J. Org. Chem. 2010, 75, 1550.
- (55) Gooßen, L. J.; Deng, G; Levy, L. M. Science 2006, 313, 662.
- (56) Goossen, L. J.; Rodríguez, N.; Melzer, B.; Linder, C.; Deng, G.; Levy, L. M. J. Am. Chem. Soc. 2007, 129, 4824.
- (57) Becht, J.-M.; Catala, C.; Le Drian, C.; Wagner, A. Org. Lett. 2007, 9, 1781.
- (58) Becht, J.-M.; Le Drian, C. Org. Lett. 2008, 10, 3161.
- (59) Shang, R.; Fu, Y.; Wang, Y.; Xu, Q.; Yu, H.-Z.; Liu, L. Angew. Chem. Int. Ed. 2009, 48, 9350.
- (60) Goossen, L. J.; Zimmermann, B.; Knauber, T. Angew. Chem., Int. Ed. 2008, 47, 7103.
- (61) Arroyave, F. A.; Reynolds, J. R. Org. Lett. 2010, 12, 1328.
- (62) Goossen, L. J.; Rodriguez, N.; Linder, C. J. Am. Chem. Soc. 2008, 130, 15248.
- (63) Goossen, L. J.; Linder, C.; Rodriguez, N.; Lange, P. P. *Chem. Eur. J.* **2009**, *15*, 9336.

- (64) Goossen, L. J.; Lange, P. P.; Rodriguez, N.; Linder, C. Chem. Eur. J. 2010, 16, 3906.
- (65)Goossen, L. J.; Rodriguez, N.; Lange, P. P.; Linder, C. Angew. Chem., Int. Ed. 2010, 49, 1111.
- (66) Voutchkova, A.; Coplin, A.; Leadbeater, N. E.; Crabtree, R. H. Chem. Commun. 2008, 6312.
- Yu, W.-Y.; Sit, W. N.; Zhou, Z.; Chan, A. S.-C. Org. Lett. (67) 2009, 11, 3174.
- (68)Cornella, J.; Lu, P.; Larrosa, I. Org. Lett. 2009, 11, 5506.
- (69) Xie, K.; Yang, Z.; Zhou, X.; Li, X.; Wang, S.; Tan, Z.; An, X.; Guo, C.-C. Org. Lett. 2010, 12, 1564.
- Wang, C.; Piel, I.; Glorius, F. J. Am. Chem. Soc. 2009, 131, (70)4194.
- (71)Wang, Z.; Ding, Q.; He, X.; Wu, J. Org. Biomol. Chem. 2009. 7. 863.
- (72) Yamashita, M.; Hirano, K.; Satoh, T.; Miura, M. Chem. Lett. 2010. 39. 68.
- (73)Iriti, M.: Faoro, F. Med. Hypotheses 2006, 67, 833.
- Heynekamp, J. J.; Weber, W. M.; Hunsaker, L. A.; Gonza-(74)les, A. M.; Orland, R. A.; Deck, L. M.; Vander Jagt, D. L. J. Med. Chem. 2006, 49, 7182.
- (75)Vessières, A.; Top, S.; Pigeon, P.; Hillard, E.; Boubeker, L.; Spera, D.; Jaouen, G. J. Med. Chem. 2005, 48, 3937.
- (76) Grimsdale, A. C.; Chan, K. L.; Martin, R. E.; Jokisz, P. G.; Holmes, A. B. Chem. Rev. 2009, 109, 897.
- Kraft, A.; Grimsdale, A. C.; Holmes, A. B. Angew. Chem., (77)Int. Ed. 1998, 37, 402.
- (78)Marder, S. R.; Kippelen, B.; Jen, A. K.-Y.; Peyghambarian, N. Nature, 1997, 388, 845.
- Tsujiyama, S.; Ueno, M. Biosci. Biotechnol. Biochem. 2008, (79)72, 212.
- (80)Nomura, E.; Hosoda, A.; Mori, H.; Taniguchi, H. Green Chem. 2005, 7, 863.
- (81) Nomura, E.; Kashiwada, A.; Hosoda, A.; Nakamura, K.; Morishita, H.; Tsuno, T.; Taniguchi, H. Bioorg. Med. Chem. 2003.11.3807.
- (82) Moon, J.; Jeong, M.; Nam, H.; Ju, J.; Moon, J. H.; Jung, H. M.; Lee, S. Org. Lett. 2008, 10, 945.
- (83) Moon, J.; Jang, M.; Lee, S. J. Org. Chem. 2009, 74, 1403.
- Kim, H.; Lee, P. H. Adv. Synth. Catal. 2009, 351, 2827. (84)Goossen, L. J.; Rudolphi, F.; Oppel, C.; Rodriguez, N. (85) Angew. Chem., Int. Ed. 2008, 47, 3043.
- (86) Shang, R.; Fu, Y.; Li, J.-B.; Zhang, S.-L.; Guo, Q.-X.; Liu, L. J. Am. Chem. Soc. 2009, 131, 5738.
- (87) Myers, A. G; Tanaka, D.; Mannion, M. R. J. Am. Chem. Soc. 2002, 124, 11250.
- Tanaka, D.; Myers, A. G. Org. Lett. 2004, 6, 433. (88)
- (89) Tanaka, D.; Romeril, S. P.; Myers, A. G. J. Am. Chem. Soc. 2005, 127, 10323.
- (90)Zhang, S.-L.; Fu, Y.; Shang, J.-B.; Guo, Q.-X.; Liu, L. J. Am. Chem. Soc. 2010, 132, 638.
- (91) Hu, P.; Kan, J.; Su, W.; Hong, M. Org. Lett. 2009, 11, 2341.
- Sun, Z.-M.; Zhang, J.; Zhao, P. Org. Lett. 2010, 12, 992. (92)
- (93) Sun, Z.-M.; Zhao, P. Angew. Chem., Int. Ed. 2009, 48, 6726.
- Yamashita, M.; Hirano, K.; Satoh, T.; Miura, M. Org. Lett. (94) 2010, 12, 592.
- (95) (a) Davis, R.; Kumar, N. S. S.; Abraham, S.; Suresh, C. H.; Rath, N. P.; Tamaoki, N.; Das, S. J. Phys. Chem. C 2008, 112, 2137. (b) Sonoda, Y.; Goto, M.; Tsuzuki, S.; Tamaoki, N. J. Phys. Chem. A 2007, 111, 13441. (c) Sonoda, Y.; Goto, M.; Tsuzuki, S.; Tamaoki, N. J. Phys. Chem. A 2006, 110, 13379. (d) Abraham, S.; Mallia, V. A.; Ratheesh, V.; Tamaoki, N.; Das, S. J. Am. Chem. Soc. 2006, 128, 7692. (e) Lightfoot, A. P.; Twiddle, S. J. R.; Whiting, A. Org. Biomol. Chem. 2005, 3, 3167. (f) Denmark, S. E.; Tymonko, S. A. J. Am. Chem. Soc. 2005, 127, 8004. (g) Davis, R.; Mallia, V. A.; Das, S.; Tamaoki, N. Adv. Funct. Mater. 2004, 14, 743. (h) Davis, R.; Abraham, S.; Rath, N. P.; Das, S. New J. Chem. 2004, 28, 1368. (i) Sonoda, Y.; Kawanishi,

- Y.; Ikeda, T.; Goto, M.; Hayashi, S.; Yoshida, Y.; Tanigaki, N.; Yase, K. J. Phys. Chem. B 2003, 107, 3376. (j) Davis, R.; Mallia, V. A.; Das, S. Chem. Mater. 2003, 15, 1057. (k) Bartkowiak, W.; Zalesny, R.; Niewodniczanski, W.; Leszczynski, J. J. Phys. Chem. A 2001, 105, 10702. (1) Locknar, S. A.; Peteanu, L. A.; Shuai, Z. J. Phys. Chem. A 1999, 103, 2197. (m) Andraud, C.; Zabulon, T.; Collet, A.; Zyss, J. Chem. Phys. 1999, 245, 243. (n) Crousse, B.; Alami, M.; Linstrumelle, G. Tetrahedron Lett. 1997, 38, 5297. (o) Cheng, L.-T.; Tam, W.; Marder, S. R.; Stiegman, A. E.; Rikken, G.; Spangler, C. W. J. Phys. Chem. 1991, 95,
- 10643. (p) Allen, M. T.; Whitten, D. G. Chem. Rev. 1989, 89, 1691.